



Handling your World Founded over 60 ye

Founded over 60 years ago by the Braud family, the Manitou Group now operates worldwide. A world-leader in all-terrain material handling, the Group designs, manufactures, distributes and services equipment for construction, agriculture and industries.

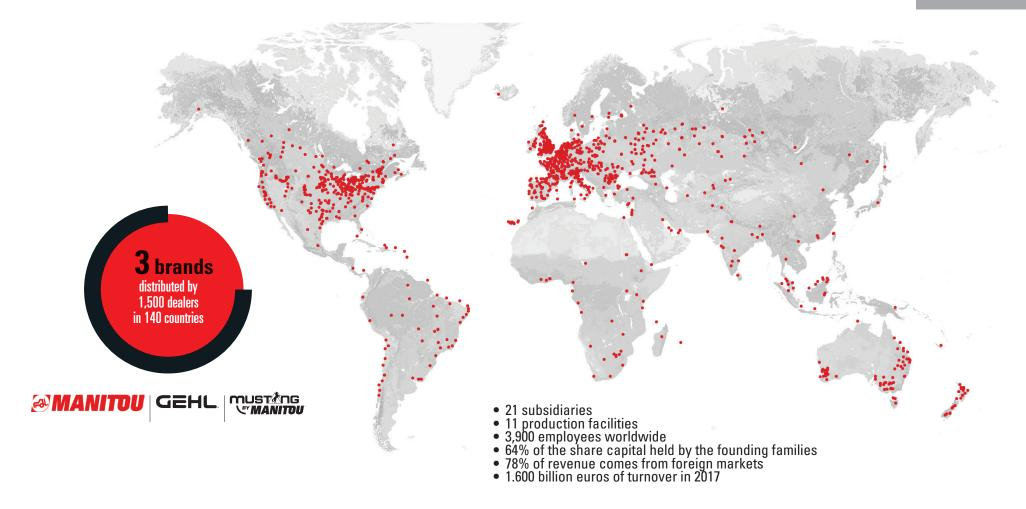
The Group's product ranges include: all-terrain fixed, rotating and heavy-load telehandlers; all-terrain, semi-industrial and industrial masted forklift trucks; wheel or track skid-steer loaders; articulate loaders; access platforms; truck-mounted forklifts; warehousing equipment; and attachments.

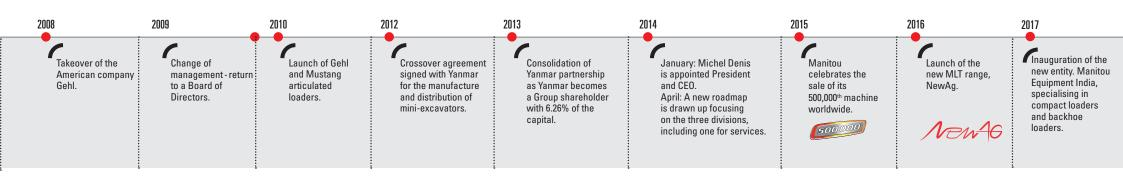
Through its iconic brands - Manitou, Gehl and Mustang by Manitou - and its worldwide network of 1,500 dealers, the Group offers the best solutions to create optimum value for its customers.

Headquartered in France, the Group registered a revenue in 2017 of 1.600 billion euros in 140 countries and employs 3,900 people, all strongly focused on satisfying customers.



195	58	1972	198	1	1984	19	993		1995		199	16	199	3	200	6	2007	7
	Marcel Braud conceives the idea of the Manitou truck.	The Group enters foreign markets. Sales partnership agreement signed with Toyota for exclusive distribution of Toyota industrial forklift trucks in France.		Launch of first Manitou telehandler.	Manitou enters the stoc exchan	ck	1	The first MRT rotating telehandlers are sold.		Launch of the first range of access platforms.		ISO 9001 certification obtained.		Marcel Braud becomes Chairman of the Supervisory Board.		Manitou passes the 1 billion euros sales milestone.		Manitou opens an international logistics centre spanning 22,000 m ² .









TWO DESIGNS. ENDLESS POSSIBILITIES.

As a general rule, radial lift is best when the majority of the work is performed below eye level, vertical lift is ideal for lifting and dumping at higher heights. For example, when the majority of the work is performed above eye level – vertical lift would be best suited.

Ideal Trax | Ideal Ccess

Radial-lift design

Offers enhanced performance in excavating, grading and digging below grade applications.

Due to the radial lift path, the maximum reach is greater at the middle of the lift height.

Rated operating capacity

35% of tipping: 1,050 lbs. - 1,650 lbs. 50% of tipping: 1,500 kg - 2,357 lbs.

Machine dimentions

The 1650 RT has a width of 66" (1676 mm) while the 1050 RT has an overall width of 50.8" (1290 mm). The 1050 RT has an overall height of 71.5" (1816 mm). The lowest overall height clearance of any track loader on the market today.

Ground clearence Lifting height IdealTrax™ automatic track tensioning system eliminate daily tension checks and costly track replacements with the idealtraxtm system. Tracks are automatically tensioned when the engine is started and during operation. Tension is released when the engine is shut off.

1050 RT - 1650 RT

Excellent forward reach


The Manitou radial-lift track loaders provide excellent forward reach at the middle of the lift path. This provides high performance for loading flatbed trucks, backfilling or dumping over a wall.



Adapted skid loader chassis

Aids in superior weight distribution, grading, tractive effort and ride control.





Choice of controls

choose between pilot joystick, t-bar, or hand/foot controls on the 1650 RT to suit operator preference. A conversion kit is available for the pilot dual-hand control system.

Rated operating capacity

35% of tipping: 1,750 lbs. - 2,150 lbs. 50% of tipping: 2,500 lbs. - 3,072 lbs.

Switchable controls

The operator can switch the controls from joystick to dual hand effortlessly. 1750 RT NXT3, 2100 RT NXT3, 2500RT NXT3

Counterweight/bumper

Gain extra lifting capacity while offering increased rear protection. Optional on these models.

Travel speed limit option

NXT3 models can adjust to lower maximum speed and allow full joystick movement. Operate hydraulically powered attachments at full speed with slow, controled precision.



1750 RTNXT3 - 1850 RT - 2100 RTNXT3 - 2150 RT

8



Optimized radial boom


Durable design provides increased strength and up to 128" (3251 mm) of lift height – higher than competitors with similar rated operating capacities.

Straight tracking

Programmed with a switch, straight tracking provides for simple in-cab operator adjustments when needed.







Fold-up door

This patented design provides cab-to-canopy versatility, all while maintaining low clearance and a Level II ROPS/FOPS certification.

Ideal **ccess**

Vertical-Lift Design: 3200VT

Providing more reach at full lift height is optimal for applications that require loading and stacking at high heights. By keeping the load closer to the machine, lift capacities are increased over radial-lift models.

Rated operating capacity


35% of tipping: 2,500 lbs. - 3,200 lbs. 50% of tipping: 3,571 lbs. - 4,571 lbs.

Counterweight/bumper

Gain extra tipping capacity while offering increased rear protection.

Standard on the 2500 RT NXT3. Additional sidemounted counterweights optional on 2500RT NXT3. Optional on 2550 RT and 3200 VT.

eliminate daily tension checks and costly track replacements with the idealtraxtm system. Tracks are automatically tensioned when the engine is started and during operation. Tension is released when the engine is shut off.



Increased breakout forces

Class-leading lift breakout force and high tilt breakout force give you the power needed to break up a pile of dirt or remove tree stumps.

Vertical lift arm

The vertical lift path design maintains the forward reach at full lift height. This is ideal for applications that require loading and placement of materials.

2500 RT_{NXT3} - 2550 RT - 3200 VT

Vertical Lift Track Loader

Pilot joystick controls

The hydraulic-pilot controls found in the Manitou skid loader line control the 1850 RT, 2150 RT, 2550 RT & 3200 VT track loaders. By mounting the controls to the seat, they move with the operator. Optional on the 1650 RT.



Rear lift arm support bar is positioned out of the sight line as the lift arm is raised. This allows for excellent visibility to the rear through the entire lift cycle.







Fold-up door

This patented new design provides cab-to-canopy versatility, all while maintaining low clearance and a Level II ROPS/FOPS certification.

Ideal **Ccess**

COMFORT

Visibility

A cab-forward design enhances the view to the bucket cutting edge from the operator's seat. Extra-large side screens, combined with a low-profile lift arm design, provide a wide field-of-view to the side work areas.

Pressurized cab

Optional, pressurized sealed cab enclosure with sound reduction material and large, rear-mounted cabin air filter provides a cleaner and quieter operating environment.

Operator presence

Brakes are applied and hydraulics are disabled whenever the operator raises the restraint bar, leaves the seat or switches off the ignition.



Armrests/restraint bars

All instrumentation and fully adjustable joystick control towers are conveniently located on the armrests for easy access. High-mounted restraint bars provide ample clearance for the operator's legs.











Electric attachment control

This factory-installed option controls multi-function attachments directly through the joystick.

Drive Sensitivity Adjustment	Operator Feel Emulation
5 - Rabbit	+ 20% = Fastest • Highly Responsive • Highest Volume
4	+ 10% = Quick • Very Responsive • Control
3	Standard Setting Normal Response Time Focused Productivity
2	10% = PrecisionImproved Control
1 - Turtle	20% = High PrecisionEasy ControlMore Precise

Drive sensitivity adjustment

Five settings are available to adjust the operator drive speeds and response times. Each user can customize the control to their preference using the LCD display.

Available only on the 1750 RT NXT3, 2100 RT NXT3 & 2500 RT NXT3





Climate control

Heat is standard on all cab models. Upgrade to air conditioning for additional comfort.

SERVICEABILITY



Idealtrax™ industry-exclusive Automatic track tensioning system

- Eliminates the need for manually tensioning the tracks on the loader before operation, saving valuable time on the jobsite.
- Increases the life of the tracks (up to 15%*
 in tested conditions), sprockets and bearings
 by ensuring the proper tension immediately
 upon start-up and during use, and tension
 release when the machine is shut down.
- Track changes in the field are facilitated with a simple switch in the rear compartment.
- Removing a track without the IdealTrax[™] system can take up to one hour per track. With IdealTrax[™], it takes just minutes.

*Track life improvement varies greatly depending on conditions, application and upkeep; results may vary.



ENGINE NOT RUNNING



17-Tooth sprockets

17-tooth, forged drive sprockets have 40% more hardness depth for improved sprocket life. Larger sprockets increase track-to-chassis clearance, so tracks can be cleaned out with ease.





Tiltable ROPS/FOPS assembly

Featuring gas-spring assist for easy internal access to the pumps, hydraulic valve bank and drive motors.

Engine access

Full access to filters and reservoirs for servicing and maintenance is made possible by a swing-out rear door and a large, lockable engine cover.

Safety restraint

Innovative restraint allows for secure positioning of the cab in the maintenance position. Restraint can be secured in position by one person.

Tilt-out foot pod

This feature allows for best-in-class foot well cleanout and provides perfect access to the fuel tank and other components under the cab. *Except on the 1650RT*



Need Versatility?

Gehl offers a variety of accessories and upgrades that can be easily added to new or used equipment. These can help enhance an existing unit or customize one for a particular job. Whether you are looking to add a counterweight, boost your hydraulics, or enclose a cab to add heat and air conditioning, Gehl has the options you need to craft your ideal ride.



All-Tach®

All models feature the easy-to-use All-Tach* (universal-style) attachment mounting system compatible with most allied attachments.

Single lever

for simplicity and strength.

Heavy duty mounting plate for increased rigidity over tube style.

















A wide variety of Manitou attachments

S- Std. Flow H- High Flow A- Available accessories	1050 RT	1650RT	1750RT NXT3	1850 RT	2100RT NXT3	2150 RT	250ORT NXT3	2550 RT	3200VT
Augers - Chain Drive									
1650 CL Auger Drive - Round - 2 9/16" (65 mm)	S	S	S	S	S	S	S	S	
1650 CLH Auger Drive - Hex - 2" (51 mm)	S	S	S	S	S	S	S	S	
AUGERS - PLANETARY DRIVE									
PA 210 Planetary Auger Drive - Round - 2 9/16" (65 mm)		S	S	S	S	S	S	S	S
PA 220H Planetary Auger Drive - Hex - 2" (51 mm)		S	S	S	S	S	S	S	S
AUGER - BITS									
SQ 9" (229 mm) Auger Bit - Round - 4 teeth - 2 9/16" (65 mm)	Α	Α	Α	Α	Α	Α	Α	Α	Α
SQ 12" (305 mm) Auger Bit - Round - 4 teeth - 2 9/16" (65 mm)	Α	Α	Α	Α	Α	Α	Α	Α	Α
SQ 9" (229 mm) Auger Bit - Hex - 4 teeth - 2" (51 mm)	Α	Α	Α	Α	Α	Α	Α	Α	Α
SQ 12" (305 mm) Auger Bit - Hex - 4 teeth - 2" (51 mm)	Α	Α	Α	Α	Α	Α	Α	Α	Α
SQ 18" (457 mm) Auger Bit - Hex - 6 teeth - 2" (51 mm)	Α	Α	Α	Α	Α	Α	Α	Α	Α
BRUSH MOWER									
Standard Flow Rotary Brush Mowers - 48", 60", 66", 72", 78"	S	S	S	S	S	S	S	S	S
High Flow Rotary Brush Mowers - 72", 78", 90"		Н	Н	Н	Н	Н	Н	Н	Н
PALLET FORKS									
Pallet Fork Frame - Heavy Duty - Requires two tines	Α.	Δ.	Δ.	Δ.	Α.	Δ.	Α.	Δ.	Α
Can customize with dealer name (on orders of 10 or more)	Α	Α	Α	Α	Α	Α	Α	Α	Α
Heavy Duty Class II Tine 48" (1219 mm)	Α	Α	Α	Α	Α	Α	Α	Α	Α
Side Shift pallet Fork with 48" (1219 mm) Tines		S	S	S	S	S	S	S	S
Sliding Tine Pallet with 48" (1219 mm) Hydraulic Sliding Tines		S	S	S	S	S	S	S	S
LOG GRAPPLES									
Log Grapple		S	S	S	S	S	S	S	S
GRADER BLADES									
8" (203 mm) Grader Blade with proportional current valve		S	S	S	S	S	S	S	S
RAKES									
76" (1930 mm) Auto Rake		S	S	S	S	S	S	S	S
82" (2083 mm) Grader Rake		S	S	S	S	S	S	S	S
76" (1930 mm) Preparator Rake	S	S	S	S	S	S	S	S	S
90" (2286 mm) Power Rake with hydraulic angle		S	S	S	S	S	S	S	S
MULCHER									
48" (1219 mm) Brush Mulcher		S	S	S	S	S	S	S	
ROCK WHEEL									
Rock Wheel with 4.5" (114 mm) wheel, Dual Circuit			Н	Н	Н	H	Н	Н	Н







1050 RT 1650 RT

Engine Brand		Yanmar
Horsepower	HP (kW)	34.7 (25.5)
Displacement	cu. in. (L)	100.2 (1.64)
Rated Operating Capacity - 35% (SAE)	lbs. (kg)	1,050 (476)
Auxiliary Hydraulic Flow	gpm (I/min)	14.5 (55)
High-Flow	gpm (I/min)	N/A
Travel Speed	mph (km/h)	6.3 (10.1)
Operating Weight	lbs. (kg)	4,720 (2141)
Length with Bucket	in. (mm)	117.5" (2985)
Width with Bucket	in. (mm)	54" (1372)

	Yanmar
HP (kW)	69.3 (51.7)
cu. in. (L)	202.5 (3.3)
lbs. (kg)	1,650 (748)
gpm (I/min)	18.7 (71)
gpm (I/min)	32.1 (121)
mph (km/h)	10 (16.1)
lbs. (kg)	8,020 (3638)
in. (mm)	126.2" (3205)
in. (mm)	66" (1676)

1750 RT 1850 RT

	Yanmar
HP (kW)	69.3 (51.7)
cu. in. (L)	203 (3.3)
lbs. (kg)	1,750 (794)
gpm (I/min)	18.5 (70)
gpm (I/min)	34 (128.8)
mph (km/h)	7.7 (12.4)
lbs. (kg)	8,605 (3903)
in. (mm)	144" (3658)
in. (mm)	65.9" (1674)
	cu. in. (L) Ibs. (kg) gpm (I/min) gpm (I/min) mph (km/h) Ibs. (kg) in. (mm)

	Yanmar
HP (kW)	69.3 (51.7)
cu. in. (L)	203 (3.3)
lbs. (kg)	1,850 (839)
gpm (I/min)	18.5 (70)
gpm (I/min)	34 (128.8)
mph (km/h)	8.8 (14.2)
lbs. (kg)	9,160 (4128)
in. (mm)	148" (3754)
in. (mm)	65.9" (1674)





	Yanmar
HP (kW)	72 (53.7)
cu. in. (L)	203 (3.3)
lbs. (kg)	2,100 (953)
gpm (I/min)	21.8 (82.5)
gpm (I/min)	35.9 (135.8)
mph (km/h)	8.9 (14.3)
lbs. (kg)	9,900 (4490)
in. (mm)	148.4" (3769)
in. (mm)	73.9" (1877)

	Yanmar
HP (kW)	72 (53.7)
cu. in. (L)	202 (3.3)
lbs. (kg)	2,150 (975)
gpm (I/min)	21.8 (82.5)
gpm (I/min)	35.9 (135.8)
mph (km/h)	8.8 (14.2)
lbs. (kg)	9,900 (4490)
in. (mm)	148.4" (3769)
in. (mm)	73.9" (1877)



2500 RT 2550 RT 3200 VT

Engine Brand		Deutz
Horsepower	HP (kW)	74.3 (55.4)
Displacement	cu. in. (L)	221 (3.6)
Rated Operating Capacity - 35% (SAE)	lbs. (kg)	2,500 (1134)
Auxiliary Hydraulic Flow	gpm (I/min)	24.9 (94.3)
High-Flow	gpm (I/min)	37.4 (141.6)
Travel Speed	mph (km/h)	8.2 (13.2)
Operating Weight	lbs. (kg)	11,600 (5260)
Length with Bucket	in. (mm)	157.8" (4008)
Width with Bucket	in. (mm)	83.9" (2131)

	Deutz
HP (kW)	74.3 (55.4)
cu. in. (L)	221 (3.6)
lbs. (kg)	2,550 (1157)
gpm (I/min)	29.07 (110)
gpm (I/min)	37.4 (142.7)
mph (km/h)	7.5 (12.1)
lbs. (kg)	11,600 (5260)
in. (mm)	157.8" (4008)
in. (mm)	83.9" (2131)

	Deutz
HP (kW)	114 (85)
cu. in. (L)	221 (3.6)
lbs. (kg)	3,200 (1452)
gpm (I/min)	29.07 (110)
gpm (I/min)	37.7 (142.7)
mph (km/h)	7.8 (12.6)
lbs. (kg)	11,800 (5352)
in. (mm)	159.8" (4059)
in. (mm)	83.9" (2131)

	1050 RT	1650 RT	1750 RT NXT3	1850 RT	2100 RT NXT3	2150 RT	2500 RT NXT3	2550 RT	3200 VT
PERFORMANCE									
All-Tach® Mounting System	S	S	S	S	S	S	S	S	S
IdealTrax™ Automatic Track Tensioning System	S	S	S	S	S	S	S	S	S
Straight Tracking			S		S		S		
Power-A-Tach® Mounting System		0	0	0	0	0	0	0	0
Selectable Self-Leveling Lift Action	0	0	0	0	0	0	0	0	0
Two-speed Hydrostatic Drive System		S	S	S	S	S	S	S	S
Horsepower Management System			S		S		S		
ENGINE									
Engine Alert System with Error Display	S	S	S	S	S	S	S	S	S
Engine Automatic Shutdown System	0	S	S	S	S	S	S	S	
Glowplugs Starter Assist	S	S	S	S	S	S	S	S	S
Dual-Element Air Cleaner with Indicator	S	S	S	S	S	S	S	S	S
ECO Mode									S
HYDRAULICS									
Auxiliary Hydraulics	S	S	S	S	S	S	S	S	S
High-Flow Auxiliary Hydraulics		0	0	0	0	0	0	0	0
UNDERCARRIAGE									
Elevated Planetary Final Drives		S	S		S		S		S
Maintenance Free Rollers Each Side	3	3	3	4	4	5	4	5	4
Single Flange Front/Dual Flange Rear Idlers		S	S	S	S	S	S	S	S
Rubber Track Undercarriage System	S	S	S	S	S	S	S	S	S
Servo-Controlled Hydrostatic Drive		S	S		S		S		S
Dedicated Undercarriage	S		S	S	S	S	S	S	S
STRUCTURE									
Tilt-out Foot Pod			S	S	S	S	S	S	S
Back-up Alarm	S	0	S	S	S	S	S	S	S
Combination Radiator & Hydraulic Oil Cooler	S	S	S	S	S	S	S	S	S
ROPS/FOPS Level II Overhead Guard	S	S	S	S	S	S	S	S	S
Anti-Vandalism Lock Provisions	S	S	S	S	S	S	S	S	S
Mechanical Lift Cylinder Lock	S	S	S	S	S	S	S	S	S

	1050 RT	1650 RT	1750 RT NXT3	1850 RT	2100 RT NXT3	2150 RT	2500 RT NXT3	2550 RT	3200 VT
OPERATOR STATION									
Pressurized Cab Enclosure with A/C		0	0	0	0	0	0	0	0
Fold-Up Door			0	0	0	0	0	0	0
Multi-Function Function Display Screen	S	S	S	S	S	S	S	S	S
Drive Sensitivity Adjustment			S		S		S		
Electronic Attachment Control - 14-Pin Connector		0	0	0	0	0	0	0	0
Electro-Hydraulic Joystick Controls			S		S		S		
Selectable Control Pattern Configuration (ISO / Dual-Hand)			0		0		0		
Variable Speed Control, Selectable On & Off			0		0		0		
Foot Throttle	S	S	S	S	S	S	S	S	S
Full-Suspension Seat	0	S	S	S	S	S	S	S	S
Air Suspension Seat		0	0	0	0	0	0	0	0



Integrated Icd display

Easy-to-use, multi-function display incorporates all warning/operation lights and machine configuration screens. Single button allows for simple scrolling and selection of various display functions. 1650RT / 3200VT shown



Rear view camera

Increase visibility to the rear of the machine with a rear view camera.




Radio option

Factory-installed, this AM/FM deluxe radio option customizes the cab.



Power-A-Tach

Power-A-Tach* all-weather system option allows users to quickly install and remove attachments. An operator leaves the seat only to connect auxiliary hydraulics. This system is compatible with most allied attachments.







1,400 dealers at your service

The Manitou network operates in more than 120 countries. In total, we employ more than 2,000 expert technicians, specially trained in Manitou technology, who are at your service to assist with everything from purchasing to after-sales.

Expertise and service on a daily basis

Your Manitou dealer guarantees a complete range of services at all stages of your machine's life and is there to provide support and meet your needs, always looking to provide you with the best solution.







Dealership network

A network of experts at your service, whatever your field (agriculture, construction, industry).

Maintenance contracts

We offer three levels of contract to meet with your needs: Initial, Advanced and Excellence. Rest easy and leave the maintenance to your official Manitou dealer.

Financing

To hire or to purchase? Whatever your business, simplify your investment with Manitou Finance financing or leasing solutions.

Warranty extension

With Maniplus, you can extend the cover of your Manitou warranty for up to 5 years.
Use your equipment with peace of mind.

The connected solution


Easy Manager is a simple and flexible tool for managing, optimizing and securing the operational monitoring of your machines.

Second-hand equipment

In the market for second-hand equipment? The Manitou network is here to help. Just visit your dealer or used.manitou.com, our reference site for second-hand Manitou machines.

Original spare parts

With more than 70,000 products available, your Manitou dealer provides expertise and service on a daily basis!





Siège social

B.P. 249 - 430 rue de l'Aubinière - 44158 Ancenis Cedex - France

Tél.: 00 33 (0)2 40 09 10 11 - Fax: 00 33 (0)2 40 09 10 97













