#### **MAFI** Representatives

MAFI has a worldwide network of representatives to support you in your procurement, service and maintenance tasks.



represented by

#### MAFI Transport-Systeme GmbH

- Hochhäuser Straße 18 97941 Tauberbischofsheim Germany
- **\$** +49 9341/899-0
- ⊠ sales@mafi.de
- 🔇 www.mafi.de



#### Disclaimer

The models shown here may include different configurations, dimensions, weights and services that are not available in certain countries or may vary depending on the version. The equipment shown or mentioned may be part of special equipment (e.g. options and accessories) and may vary depending on local regulations. We would be pleased to provide you with further information. The colour representation may vary slightly due to printing or presentation. We also reserve the right to make changes, typesetting errors and printing errors. Furthermore, we reserve the right to change the technical details listed here without prior notice.

Text, images, graphics and their arrangement are protected by copyright and other protective rights. The content presented here may not be copied, distributed, changed or made accessible to third parties for commercial purposes. We would like to point out that the text, images and graphics contained herein are wholly or partly subject to the copyright of third parties. Unless otherwise indicated, all trademarks used herein are protected under trademark laws. This applies in particular to brands, type designations, logos and emblems.


# MAFI TRACS







mafi.de





#### MAFI Transport-Systeme GmbH Tauberbischofsheim

MAFI Transport-Systeme GmbH specializes in the development and production of heavy-duty vehicles for transporting containers, semi-trailers, cargo / roll trailers and special container chassis in ports and industry.

Decades of experience and a wealth of knowledge and ideas are crucial to being able to offer high-quality equipment. MAFI places particular importance on intensive dialogue between its customers and partners. Thanks on going market research and close cooperation with its customers, MAFI is constantly improving and optimizing its products.

The smooth operation of the MAFI vehicles and the outstanding MAFI customer service ensure low operating costs.

MAFI Terminal tractors are in service 24/7 in high-performance, international container terminals. This demanding industry requires fast and efficient service support from MAFI to avoid disruption to operations and to maximize profitability.

MAFI's customer's include manufacturers, suppliers and logistics service providers for the automotive, steel, aluminium and paper industries, as well as logistics centers, international seaports and airports.



Werner Berger Managing Director

## PERFORMING AT THE HIGHEST LEVEL!

MAFI

1

T230



MAFI

MAFI

3



Vehicle type	T 230
Operating areas	Seaports, Distribut
System load	up to 90 ton (198,0
Engine	Diesel engine
Tractor weight	approx. 7.600 kg (3
Type of engine	Cummins or VOLVO (depending on exh
Transmission	ZF 5WG191 or Allis
5 <sup>th</sup> wheel plate	Holland Eurohitch
Lifting capacity	up to 32.000 kg (7
Wheel base	3.000 mm (118")
Speed	up to 40 km/h (25
Axles	Front axle type VO Rear axle type Kes
Cabin	ROPS and FOPS ce With one side door Windshield and rea

## **MAFI T 230**

#### Your Terminal Tractor For Container Terminal And Distribution Center Operations

The terminal tractor was originally designed for container handling in seaports; however, it can also be used in many industrial applications that involve moving heavy loads.

It exceeds the strictest requirements in terms of handling, comfort and productivity. Furthermore, this tractor has the advantage of low operating costs over its entire service life.

Built to current technical standards, this generation of terminal tractors is state-of-the-art and includes many important benefits and improvements for operators, workshops, drivers, as well as the environment. The latest generation engines in combination with a correspondingly adapted drive train allow for reduced fuel consumption and low exhaust emissions.







ition-/Logistic Centers, Industry

8,000 lbs.) (GCW)

(16,755 lbs.)

/O from each 129kW up to 172kW (175 HP/233 HP) (haust emission stage IIIA, IV or V)

ison 3000P

1 3510-TR for 2" kingpin

70,550 lbs.)

mph)

olvo ssler

rtified or, access via the platform ear window made of laminated glass



Vehicle type	T 225 D
Operating areas	Distribution-/Logis
System load	up to 60 ton (132,3
Engine	Diesel engine
Tractor weight	approx. 8.000 kg (1
Type of engine	Cummins or VOLVO (depending on exh
Transmission	ZF 5WG191 or Allis
5 <sup>th</sup> wheel plate	Holland Eurohitch
Lifting capacity	up to 25.000 kg (5
Wheel base	3.500 mm (137,8")
Speed	up to 40 km/h (25 i
Axles	Front axle type VOI Rear axle type Kess
Cabin	ROPS and FOPS cer With one side door Windshield and rea

## **MAFI T 225 D**

#### **Your Terminal Tractor For Distribution Center Operations**

The T 225 D distribution tractor is used especially for moving semi-trailers in distribution and logistics centers. The longer wheelbase allows for significantly more free space between the semi-trailer and the driver's cab.

As a result, the brake and power supply for the semi-trailer can be connected faster. The driver works safely, comfortably and effectively, without ever leaving the vehicle platform. Low coupling heights can be guaranteed by the use of the appropriate tires.

Using the tractor to lift the coupled semitrailer hydraulically eliminates the time-consuming raising and lowering of the trailer's landing legs. As a result, the T 225 D can move 3 – 4x more semitrailers than a conventional road truck.







stic Centers and Industry

300 lbs.) (GCW)

17,650 lbs.)

O from each 129kW up to 172kW (175 HP/233 HP) naust emission stage IIIA, IV or V)

son 3000P

3510-TR for 2" kingpin

5,115 lbs.)

mph)

OLVO ssler

rtified r, access via the platform ar window made of laminated glass





/ehicle type	T 230 F
Operating areas	Seaports
System load	up to 90 ton (198,0
Ingine	Diesel engine
Fractor weight	approx. 7.400 kg (:
Type of engine	Cummins or VOLVO (depending on exh
Fransmission	ZF 5WG191 or Allis
5 <sup>th</sup> wheel plate	Holland Eurohitch mounted at a fixed
Wheel base	3.000 mm (118")
Speed	up to 40 km/h (25
Axles	Front axle type VO Rear axle type Kes
Cabin	ROPS and FOPS cer With one side door Windshield and re

ς

### **MAFI T 230 F**

#### **Your Terminal Tractor For Container Terminal Operations**

The terminal tractor was originally designed for container handling in seaports; however, large container terminals are using more and more terminal tractors with a fixed 5<sup>th</sup>-wheel plate. The associated container chassis remains connected to the tractor and is only removed for maintenance purposes.

The fixed 5<sup>th</sup>-wheel plate significantly lowers investment costs, as well as maintenance requirements. Thanks to its robust construction, the T 230 F can be used for container loads of up to 70 tons.







,000 lbs.) (GCW)

(16,300 lbs.)

/O from each 129kW up to 172kW (175 HP/233 HP) (haust emission stage IIIA, IV or V)

ison 3000P

n 3510-TR for 2" kingpin ed height, i.e. without hydraulic/hydraulic cylinders

mph)

olvo ssler

ertified or, access via the platform nd rear window made of laminated glass



Vehicle type	R 332
Operating areas	Seaports and Indu
System load	up to 100 ton (220
Engine	Diesel engine
Tractor weight	approx. 9.800 kg (
Type of engine	VOLVO or Mercede (depending on exh
Transmission	ZF 6WG211
5 <sup>th</sup> wheel plate	Holland Eurohitch
Lifting capacity	up to 32.000 kg (7
Wheel base	3.250 mm (128")
Speed	up to 38 km/h (23.
Axles	Front axle type Kes Rear axle type Kes
Cabin	ROPS certified With rear sliding d Windshield and re

## **MAFI R 332**

#### Your RoRo Tractor For Seaports And Industry

MAFI R Series tractors are preferred for the transportation of heavy loads in seaports and industry. These tractors can operate semi-trailers, goosenecks as well as drawbar trailers in combination with a ballast weight.

The vehicle is equipped with part time four-wheel drive and can accommodate 5<sup>th</sup>-wheel load of up to 32 tons. A spacious cabin, with an ergonomically designed swivel seat console (180°), offers the driver maximum driving comfort.

Stairs on both sides of the tractor frame allow easy access into the cabin via the rear sliding door. The robust frame has been designed to meet the tough requirements of the tractor's various applications. Well-known name brand components ensure a high availability of spares and a lower cost of ownership.



ustry



20,460 lbs.) (GCW)

(21,605 lbs.)

les from each 185kW up to 210kW (248 HP/ 281 HP) khaust emission stage IIIA, IV or V)

h 3510-TR for 2" kingpin

70,550 lbs.)

3.6 mph)

essler ssler

door and side door ear window made of laminated glass



/ehicle type	R 336
Operating areas	Seaports, Industry
System load	up to 120 – 165 to
Engine	Diesel engine
Fractor weight	approx. 10.000 kg.
Type of engine	VOLVO or Mercede (depending on exh
Fransmission	ZF 6WG211
5 <sup>th</sup> wheel plate	Holland Eurohitch
ifting capacity	up to 36.000 kg (79
Wheel base	3.250 mm (128")
Speed	up to 38 km/h (23.
Axles	Front axle type Kes Rear axle type Kess
Cabin	ROPS certified With rear sliding do Windshield and rea

1

Please see our technical data sheet for more information

## **MAFI R 336**

#### Your RoRo Tractor For Seaports And Industry

The design of the R 336 is based on the structure of the R 332. A more powerful engine and a stronger rear axle, in combination with the corresponding tires, make it easy to fulfill your transport tasks.

The 5<sup>th</sup>-wheel's lifting capacity of 36 tons allows for a higher system load. This is the perfect tractor for RoRo operations with larger loads or for your transport requirements in steel mills.





and Steel Mills

on (265,000 – 363,760 lbs.) (GCW)

(22,050 lbs.)

es from each 185kW up to 210kW (248 HP/281 HP) haust emission stage IIIA, IV or V)

3510-TR for 2" kingpin

79,360 lbs.)

.6 mph)

ssler ssler

loor and side door ear window made of laminated glass



<b>MAFI R 332 Z</b>
---------------------

#### **Tractor With Ballast Weight**

The R 332 Z tractor is equipped with a ballast weight in order to pull drawbar trailers. The tractor comes with a base plate of approx. 2 tons. In order to ensure a proper traction, this ballast weight can be increased according to the expected payload of the drawbar trailer.

Different types of ballast weights are available. You can choose from either fixed ballast weights or detachable ones with a parking stand. Brake and electric connections for the trailer are mounted next to the trailer hitch at the rear.

Vehicle type	R 332 Z
Operating areas	Seaports, Industry
System load	up to 180 ton (396
Engine	Diesel engine
Tractor weight	approx. 10.500 kg
Type of engine	VOLVO or Mercede (depending on ex
Transmission	ZF 6WG211
5 <sup>th</sup> wheel plate	without
Ballast weight	with ballast weigh
Trailer hitch	mounted at rear
Wheel base	3.250 mm (128")
Speed	up to 38 km/h (23
Axles	Front axle type Ke Rear axle type Kee
Cabin	ROPS certified With rear sliding c Windshield and re

Please see our technical data sheet for more information



y and Steel Mills



6,800 lbs.) (GCW) in combination with a ballast

g (23,150 lbs.)

des from each 185kW up to 210kW (248 HP/281 HP) khaust emission stage IIIA, IV or V)

t (Base plate approx. 2 ton (4,400 lbs.)

3.6 mph)

essler essler

door and side door Windshield and rear window made of laminated glass




Vehicle type	HD 445
Operating areas	Seaports and Steel
System load	up to 250 ton (551,
Engine	Diesel engine
Tractor weight	approx. 14.000 kg (
Type of engine	VOLVO or Cummins (depending on exha
Transmission	ZF 6WG260 or ZF 6
5 <sup>th</sup> wheel plate	Holland Eurohitch F
Lifting capacity	up to 45.000 kg (99
Wheel base	3.000 mm (118")
Speed	up to 38 km/h (23.6
Axles	Front axle type Kes Rear axle type Kess
Cabin	ROPS certified With rear sliding do Windshield and rea

## **MAFI HD 445**

#### Your Tractor For Heavy-Duty Industrial Applications

The HD 445 tractor is MAFI's largest and most powerful vehicle. With a liftable 5<sup>th</sup>-wheel capacity of 45 tons, it is mainly used in steel mills, foundries and other heavy industry. Eco-friendly engines with outputs of up to 285 kW ensure the smooth transport of payloads of up to 220 tons. When used in combination with a ballast weight, the HD 445 tractor can pull even greater loads on drawbar trailers.

The HD 445 tractor combines a comfortable workspace with state-of-the-art equipment. The use of wellknown quality components ensures that the tractor is always ready for operation. The vibration insulated mounting of the ROPS / FOPS-certified cab contributes to better ride quality by reducing both vibration and noise.







g (30,865 lbs.)

ns with each 285kW (382 HP) (haust emission stage IIIA, IV or V)

6WG310

h FW0100 for 3.5" kingpin

99,200 lbs.)

3.6 mph)


essler ssler

door and side door ear window made of laminated glass











#### **MAFI** Production World

For more than 60 years, MAFI has been manufacturing tractors and trailers for seaports and industry. No matter what application the vehicle is needed for, we always do our most to find the perfect solution.

This long-lasting success is based on our employees and their capability to improve our business operations. We are committed to creating a strong workforce to secure the future of MAFI's growth.

The name MAFI is recognized all over the world for its products without even mentioning them. Our goal is to give everybody the best support and build strong, lasting business relationships.





#### MAFI - Who We Are

All our tractors are made in Germany by a team of employees from all over the world. This combined experience and knowledge gives us the creativity and strength to meet the demands of the future.

Along with professional consultation, we focus on our customer needs and give them our full support wherever help is required. Our trained and skilled service team is available for any questions or challenges, no matter how complicated they are.

Furthermore, our international dealer network means that immediate support is available right at your doorstep.











## **MAFI** Trailers

#### Industrial And Heavy-Duty Drawbar Trailers / Roll And Cargo Trailers / Container Chassis

MAFI supplies industrial and heavy-duty trailers, roll-/cargotrailers and container chassis for internal transport applications in ports and industry. Available payloads range from a few hundred kilograms to 250 tons. No matter what your transport requirements are, we can offer the right system solutions. Both basic and customized trailers are available and manufactured to your specific needs.

Please see our trailer and equipment brochure for more information.

## **MAFI Equipment**

#### Goosenecks & Parking Stands / Ballast Weights

An important part of each tractor is the equipment to connect it to the trailer. MAFI offers goosenecks for tractors to operate roll-/cargo trailers and also various types of ballast weights for towing drawbar trailers. Forklift goosenecks are also available.

Please see our trailer and equipment brochure for more information.

